



# Mobile Colun







### Rotary FLEXMAX™ feature column capacities at 18,800 lbs. and 14,000 lbs. in multiple configurations.

Service everything from light-duty passenger vehicles to heavy-duty trucks. This electro-hydraulic system with adjustable lifting forks can be operated in both odd and even groups of columns.

Battery operated with on-board charger - no power cords to clutter up the service bay. 24V DC batteries with 110V charging system. Group of 2. Batteries purchased separately for international use.

Inverted hydraulic cylinder rod located inside the carriage, protects chrome piston rod from debris and damage.

Easy to move adjustable forks improve set up time.

Spring loaded steering and braking system eliminates the need to manually operate the jacks. Automatically prevents movement on sloped floors.


Digital column gauges display vehicle height and weight

Forklift pockets provide convenient way to relocate columns within your shop.

All models are ALI Gold Certified

### **18,800 LBS. COLUMN CAPACITIES** MCHM19 | FLEX MAX

Group of 2 columns / 37,600 lbs. Capacity Group of 4 columns / 75,200 lbs. Capacity Group of 6 columns / 112,800 lbs. Capacity Group of 8 columns / 150,400 lbs. Capacity



# FLEXMA

### REMOTE-CONTROLLED LIFTING

Unmatched lifting versatility and flexibility with the mobility to monitor and adjust your columns anywhere in your shop.

Premium FLEXMAX™ lifts provide wireless, remote-controlled flexibility plus added operational controls at



each column giving technicians the choice to work in the most comfortable, productive and efficient way possible.



Ergonomic, wireless hand-held remote control walks the technician through the system set up. Status lights indicate standby or paired columns.

### Controller features include:

- On/off power button with info screen
- 2-speed joystick control with auto resume
- Single lower-to-lock button with E-stop control
- Remote battery indicator
- Press Protect™eliminates accidental button presses
- · Audible warning when operator is out of range
- 99 system IDs eliminate communication interference
- Height and weight digital display gauge displays
- Software upgrades can be made wirelessly







See how fast and easy it is to set up and operate FLEX lifts

 ${f FLEXMAX}^{
m m}{f single}$  column controls allow user with remote to select and change column groups and cycle lifts from any column. Includes large screen designed for the toughest shop.



**Exclusive LOCK LIGHT™** indicates when a column



- no excavation or site prep

- · Optional LED lighting
- More than 98% recyclable
- · Compatible with all bio fluid hydraulic oils



### 14,000 LBS. COLUMN CAPACITIES MCHM14 | FLEX MAX

Group of 2 columns / 28,000 lbs. Capacity Group of 4 columns / 56,000 lbs. Capacity Group of 6 columns / 84,000 lbs. Capacity Group of 8 columns / 112,000 lbs. Capacity

Rise	69" (1760 mm)
Column width	43" (1092 mm)
Wheel Rim Size	9"to 24" (228 to 610 mm)
Clearance / fork to column	10" (254 mm)
Speed of rise	68 seconds
Charging voltage	110v charger* (2.5 amps max.)

# **MCHW18**

# WIRELESS MACH™SERIES LIFTS MOBILE LIFTING TECHNOLOGY WITH INTUITIVE CONTROLS AT EACH COLUMN

The MACH SERIES Mobile Column lift system is the faster and easier choice for your maintenance facility. The set-up time and lifting speed beats the competitor hands down with fewer steps required by the technician to put the lift in service.

# Industry exclusive intuitive control console

- no master / slave column



WATCH THE PRODUCT VIDEO Learn more about our industry-leading lift features

Multi color Real-time height Programmable reading & error display battery indicator height limiter LED light control (optional lights) Intuitive graphic shows column relative to vehicle (0) Multicolor LED shows power, . 0 error & status for each column Single, paired, or all operation Lower to lock E-stop Up / Down controls Slow Lower (1/3 speed)

# OPTIONAL WIRED / CORDED COLUMN COMMUNICATION

# Includes Retractable Cord Reels with Quick Connect Cables

Easy one-handed connectivity between columns, don't waste time handling cables every time you use the lift.

### Innovative Horseshoe Wiring

Wired MCH columns use just three cables which form a horseshoe, so the front or back of the lift is always open. Vehicles can be driven in and out of the bay without having to disconnect and reconnect cables saving time with each service.

## NOTE: Wired column configuration is a FIELD UPGRADE ONLY.

Consult factory representative for details

# Communication Cable

### **AC POWERED LIFT OPTION**

Operate your mobile lifting system without the use of batteries.

- 208/230/460 VAC available
- Sold in groups of 2 and 4 configurations Consult factory representative for details



# Rotary wireless MACH™ SERIES feature column capacities at 18,000 lbs. in multiple configurations.

Rotary's versatile wireless mobile column lifts give you the option of not being tied to a bay. Easy to use design gives techs the option to control lift from any column.

Take advantage of the power and mobility to make your repairs anywhere in your shop!

**Battery operated with on-board charger** - no power cords to clutter up the service bay. 24V DC batteries with 110V charging system. Group of 2. Batteries purchased separately for international use.

**Inverted hydraulic cylinder rod** located inside the carriage, protects chrome piston rod from debris and damage.

Easy to move adjustable forks improve set up time.


**Spring loaded steering and braking system** eliminates the need to manually operate the jacks. Automatically prevents movement on sloped floors.

**Forklift pockets** provide convenient way to relocate columns within your shop.

All models are ALI Gold Certified

# 18,000 LBS. COLUMN CAPACITIES MCHW18 | WIRELESS

Group of 2 columns / 36,000 lbs. Capacity Group of 4 columns / 72,000 lbs. Capacity Group of 6 columns / 108,000 lbs. Capacity Group of 8 columns / 144,000 lbs. Capacity



### **VERSATILE DRIVE-ON CONVERSION**

**MACH4PLUS** 

### **RUNWAY LIFTING SYSTEMS**

36,000 / 60,000 LBS. CAPACITIES

Convert your mobile column series lifts into a heavy duty drive-on lift for vehicle inspection and wheel service.

### **FEATURES:**

**Drive on runways** accommodate wheelbases up to 33' (396")

**Fully hydraulic operation** with low electrical usage and controls at all 4 columns

Super fast battery operation. No power? No problem.

**Fewer moving parts** - no cables or sheaves to maintain equals less maintenance and wear

Internal airlines included for optional rolling jacks and air tools





### M140129

36,000 lbs. capacity For FlexMAX 14 Mobile Columns Maximum wheel base 30'

### M140015

60,000 lbs. capacity For MCH418 and FlexMAX 19 Mobile Columns Maximum wheel base 33'

Shown: MCH418U100 with M140015 runway system

#### **MACH4 PLUS RUNWAY SYSTEMS**

	· ··	
MODELS	M140129CG 414K MOBILE COLUMNS	M140015RD 418K / 419K MOBILE COLUMNS
Lifting Capacity	35,900 lbs. (16,283kg) †	60,000 lbs. (27215kg) † †
Maximum Wheelbase	25' (300"/ 7,620mm)* 30' (360"/ 9,144mm)*	33' (396"/ 10058mm)**
Max. Rise / Floor to top of runway	79" (2,007mm)	78" (1981mm)
Length Overall	33' 11-3/4" (10,358mm) 38' 11-3/4" (11,882mm)	40' 7-1/2" (12382mm)
Width Overall - outside controls	16' 3-3/8" (4963mm)	15' 11" (4851mm)
Height of Columns when raised	89" (2260mm)	144 - 3/4" (3677mm)
Width of Runways	28" (711mm)	28" (711mm)
Drive Thru Between Columns	12'-4" (3607mm)	11'-10" (3607mm)
Runway Spacing	45" (1143mm)	45" (1143mm)
Rise Time	68 seconds	78 seconds
Ramp Angle	7 degrees	10 degrees
Power Usage	Battery powered Charges on 110V	Battery powered Charges on 110V

### OPTIONAL RUNWAY LIFT ACCESSORIES

### **Rolling Bridge Jacks**

Air operated rolling bridge jacks can be attached to the runways creating additional lifting options for greater versatility.

FOR 36,000 lbs. CAPACITY LIFTS

**RJ14ABK** / 14,000 lbs (6350kg) with lock **RJ22ABK** / 22,000 lbs (9979kg) with lock

FOR 60,000 lbs. CAPACITY LIFTS RJ25BK / 25,000 lbs. (11363 kg) with lock



Air operated rolling bridge jacks

### **Portable Maintenance Jack Stands**

RS20YL / Screw-Type Adjustable 56.1"-82.3" / 20,000 lbs. Capacity RS20WYL / Welded Version of RS20YL

RS2052SYL / Screw-Type Adjustable 34.3 "-55.5" / 20,000 lbs. Capacity

RS36SYL / Screw-Type Adjustable 55.31"-82.28" / 36,000 lbs. Capacity





### **Drive-Thru Ramp Kit M140099RD** / 10' Ramps

Adding a drive-thru ramp kit creates a quick and easy on-off service operation for service bays.

### Air Operated Tire and Wheel Lifts

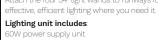
Offers maximum maneuverability and adjustable lifting and lowering speeds. Provides technicians with responsive and easy positioning of the tire and wheel, easy alignment of the wheel and hub and a quick transfer to the wheel balancer. Includes air hose and auxiliary air tool connection.

MW-200 / 200 lbs. capacity MW-500 / 500 lbs. capacity



M140015 runway system











<sup>\*</sup>Both 25' and 30' runway length models are available as 35,900 lbs. capacity lifts

<sup>\*\*</sup>Both 28' and 33' runway length models are available as 60,000 lbs. capacity lifts

### **FORE and AFT END LIFT KIT**

### FRAME-ENGAGING / WHEELS-FREE

18,000 LBS. CAPACITIES

### **MULTI-FUNCTION LIFT KIT**

Features the widest reach in the industry at 43". For use with two MCHW18, MCHM14 or MCHM19 mobile columns on full frame vehicles

Kit comes standard with 3.5", 5", and 10" adapter extensions for greater reach.



Shown: MCH418U100 with M140168 frame lift kit 18,000 lbs. capacity lift





SERVICE TWO VEHICLES AT ONCE USING A SINGLE SET OF 4 COLUMNS



# M110108BK Optional storage cart for lifting kit

### M130242

Ball Hitch Adapter for use with M140168YL

Wide center adapter for use with M140168YL

### **FORE / AFT END LIFT KIT #M140168**

SPECIFICATIONS	
Column Configuration	2 columns
Capacity per set	18,000 lbs.
Rise	69"
Fork to column clearance	10" (254 mm)
Adapter reach	12" Narrow Position 43 1/2" Widest Position 9 1/2" Lowest Pickup Height
Speed of rise	78 seconds / 68 seconds

### FRAME-ENGAGING

# **CROSS BEAM KITS**

### 21,000 TO 32,000 LBS. CAPACITIES

Pick up buses, RVs and more with wheels-free, frameengaging cross beam kits. Beam vehicle spotting allows technicians to service wheels and tires with ease.

All kits are designed for use with MCHW418 or MCHM419 Series lifts.

#### WARNING:

Never exceed rated capacity.


Refer to operating instructions supplied with lift for proper lifting procedures.

Operate mobile column lifts to desired height. Always use safety stands as needed or when installing or removing heavy components.

### **CAUTION:**

Never use a bent or damaged crossbeam. Always have an authorized installer make any repairs or replacements. Crossbeams are not to be used as wheel engagement lifts. Do not change or modify the crossbeam in any manner.


# LOW PROFILE M140070YL




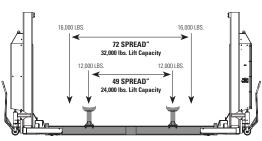
# SADDLE BEAM

32,000 lbs Capacity at maximum 72" adapter spread 24,000 lbs. Capacity at minimum 49" adapter spread

Kit includes single cross beam, 2 pairs of frame-engaging adapters, two 5" and two 8" aluminum adapter extensions







#### CAPACITIES

32,000 lbs. at 72" adapter spread / 16,000 LBS. per adapter 24,000 lbs. at 49" adapter spread / 12,000 LBS. per adapter ALI THIRD-PARTY GOLD CERTIFIED

# **DRIVE-ON RAMP STYLE KITS**

**EXTRA WIDE** 

28,000 lbs Capacity / 154" DRIVE-THRU WIDTH

DRIVE-ON, 26" WIDE RAMPS WITH WHEEL CHOCKS

RAMP STYLE KIT DESIGNED TO SERVICE SNOW REMOVAL TRUCKS WITH WINGPLOWS

Kit includes single cross beam with tow handle

SHOWN: FD2448

**EXTRA WIDE DRIVE ON CROSS BEAM KIT** with TOW HANDLE

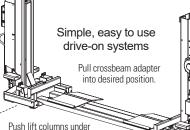




**EXTRA WIDE 154" DRIVE THRU** 



**PORTABLE** Built in wheel assembly for mobility



adapter ends and push each in as far as you can.



Drive vehicle onto crossbeam and stop when wheels contact front wheel chock.

# RAMP STYLE BEAM

22,000 lbs Capacity / 130" DRIVE-THRU WIDTH

DRIVE-ON, 26" WIDE RAMPS WITH WHEEL CHOCKS

RAMP STYLE KIT DESIGNED FOR RV PICK-UP

Kit includes single cross beam

### OPTIONAL LIFT ACCESSORIES

Contact the manufacturer for proper lift application

### M140112 / Locklight™ Safety Light / MCH Kit

Compatible/retrofitable with DC versions of MCHW columns

### M140115 / Locklight™ Safety Light / MCH Kit

For AC mobile columns and MCHW columns with pre-installed pressure gauges

### M140171BK / 24V DC LED Service Lamp Kit

Operates on column's battery power. Includes 2 lamps Lights ensure workspace around the lift is well illuminated increasing safety

### M140001RD / Long Fork Kit / For recessed wheels

Each kit includes two 22" forks and two 8" leg extension Reduces capacity of column to 12,000 lbs. For 18K MCH and 19K Flex MAX Models

#### M140041RD / Long Fork Kit / For recessed wheels

Each kit includes two 20" forks and two 8" leg extensions Reduces capacity of column to 14,500 lbs. For 18K MCHW and 19K Flex MAX Models

#### M120304BK / Large wheel adapter (per column)

cles with extremely large diameter wheels

### M140157 / Analog Weight Gauge Kit

### M140150 / Pallet Jack Assembly

#### M140003 / Pendant Control

t System - With 33' cable

M140014 / Service Chip for standard wired and wireless MCHW lifts

M140144 / Service Chip for FLEX MAX columns only

### AC100005 / Rotary programming tool for heavy duty lifts

Software for laptop running Windows XP/7/8/10 (Laptop not

### M140024 / Wireless Upgrade Kit

Upgrades a single column for older column kits Not available on RCH18 or MCH13 lifts









M120304BK



### **Rotary Lift**

2700 Lanier Drive / Madison, IN 47250, USA

### rotarylift.com 👫 👩 💟 🔼 💽











### Sales:

1.812.273.1622 / 800.640.5438 userlink@rotarylift.com

### Tech. Support:

800.445.5438 techlink@rotarylift.com

### Government Sales: 800.445.5438 X5655







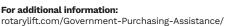












### For additional information:

### To put it simply, mobile columns make life easier for you and your technicians.

**Benefits of Mobile Columns** 

### Want more?

See what our customers have to say.

"We wanted a product that was worth the cost and easy to use and supported our core value of safety. What we found with the Rotary lift system is that it helped reduce the number of knee injuries, back injuries and hand injuries."

- James Enright Regional Maintenance Director Schneider National

"After extensive testing of multiple mobile column lifts, I chose Rotary mobile lifts as having the most advanced design, most options and ease of relocating being the best choice for the city. After receiving the lifts, Rotary's customer service and local distributor experience was exceptional."

- Daniel S. Corbin Fleet Operations Manager Summerville, South Carolina

"The thing that really stood out for us was the remote control. We did not see that anyone else would offer that, I think that its definitely helped us be more efficient. Would I recommend Rotary's FLEX series mobile columns? I absolutely would. The quality is there. The service is there. The parts are available and they're an American company."

- Mitch Corwin Transportation Supervisor New Albany Floyd County Consolidated School System, New Albany, IN

"Rotary has been a Godsend to us because the main thing is we get vehicles repaired and back on the road quicker. Our down list that we get every day has shrunk to a quarter of the size that is used to be...it makes a huge, huge difference."

- George Jacobs President, Windy City Limousine and Bus Chicago, IL

Choose the right lift for your shop.

Rotary Lift.





### Lit# MOBILE SERIES Brochure\_2021.05

©2021 VEHICLE SERVICE GROUPSM, Printed in U.S.A., All Rights Reserved. Unless otherwise indicated, ROTARY LIFT, VEHICLE SERVICE GROUPSM, DOVER and all other trademarks are property of Dover Corporation and its affiliates.

Manufactured using the following patents: US Patent No. 6983196 / US Patent No. 8083034

